Designed exclusively for isothermal applications

SINGLE-SHOT PYROLYZER < PY-3030 S >

High performance and high reliability
Works with a variety of sample forms
Easy operation and maintenance





Single-Shot Pyrolyzer "PY-3030 S"

Pyrolysis gas chromatography (Py-GC) allows the analysis of small amounts of polymeric samples in a wide variety of forms including insoluble and composite materials without pretreatments and provides unique information that otherwise cannot be obtained. Py-GC is a very useful and powerful analytical technique for polymer characterization. Using the flash pyrolysis (Single-Shot technique), a sample is placed in a sample cup (Eco-cup), which is held initially at room temperature. The Eco-cup is then dropped into the pyrolysis furnace, which is held at a precisely set high temperature. A pyrogram is obtained by introducing the resulting pyrolyzates into a GC separation column. A number of improvements have been implemented into the Single-Shot Pyrolyzer "PY-3030 S" over the previous model, providing higher quality pyrograms.

Features

1. High performance and reliability

- Reproducibility of polystyrene (PS) pyrograms is guaranteed (Fig. 1). The coefficient of variation (RSD) of peak area ratios of styrene trimer (SSS) and methyl stearate (Me-St) is guaranteed to be less than 2 % with GC/MS.
- The entire flow path is deactivated.
- Cold spots at the heat sink adapter and ITF are minimized to allow the detection of high-boiling compounds with high reproducibilities (Fig. 2).

2. A variety of sample forms

 Using five types of samplers including two new samplers (optional), samples in a wide variety of forms can be analyzed.

3. Rapid identification of unknowns

 With F-Search library search software using pyrogram and additives libraries, unknown polymeric samples can be rapidly identified.

Reproducibility of pyrograms (Py temp: 550°C)

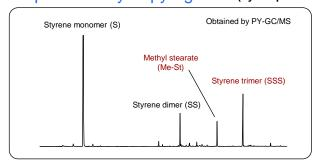


Fig. 1 Reproducibility of pyrogram

Elutes high-boiling compounds (Py temp: 550°C)

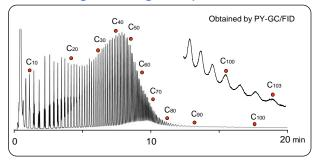


Fig. 2 Pyrogram of polyethylene

Easy and simple sampling

Sampling is easy and simple. Manual operation is illustrated below.

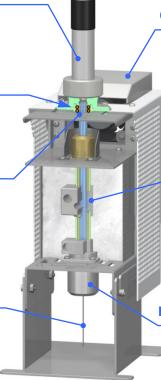


Structure of "PY-3030 S"

O-ring

Selection from five samplers

- Liquid sampler
- · Single-Shot sampler
- On-line micro reaction sampler*
- Micro TD sampler*
- On-line micro UV sampler*
 - *: Optional



Cooling fan to keep sample cool

Even when the furnace temperature is 800°C, the sample in the standby position is kept near ambient temperature by the cooling fan, preventing sample degradation.

Precise temperature control

The specially designed high performance heater and temperature controller control the furnace temperature within $\pm 0.1^{\circ}C$ in the range of 40 to 800°C.

Heat sink adapter to minimize cold spots

Combining the heat sink adapter and septum cap rensures thermal uniformity of the joints between the pyrolyzer and GC, and this enables elution of higher boiling compounds of C_{100} . (see Fig. 2)

Entire flow path highly deactivated

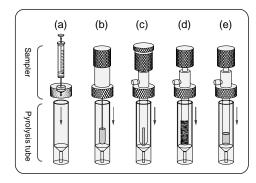
Improved ease of maintenance

task - just loosen the top three screws.

Replacing quartz pyrolysis tubes is a simple

The entire flow path has been deactivated by our proprietary Ultra ALLOY® process, which helps prevent the flow path from forming actives sites.

Five samplers



(a) Liquid sampler (standard)

Direct liquid sample injection using a micro syringe.

(b) Single-Shot sampler (standard)

Flash pyrolysis using sample cup (Eco-Cup)

(c) On-line micro reaction sampler (NEW, option)

Analysis of high-pressure reaction in glass capsule

(d) Micro TD sampler (NEW, option)

Analysis of enriched compounds with absorbent or Magic Chemisorber

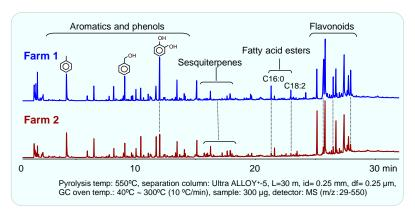
(e) On-line micro UV sampler (option)

Analysis of photo, thermal, and oxidative degradation products by UV irradiation


Analysis example – Pyrolysis of propolis

Composition and activity of crude drug propolis vary depending on factors such as species, collection time, production area, and individual species.

Flash pyrolysis (Py)-GC/MS technique was used to analyze propolis samples from two different production areas, and the compositions were compared.



Collaborating with Auto-Shot Sampler for reliability and cost saving



1. Great labor cost saving

Continuous analysis of up to 48 samples

If the average time to obtain a pyrogram is one hour, it will take one week to run 48 samples in manual operation. On the other hand, it will take just 2 full days if the Auto-Shot sampler is used. Also you can use the time to do other tasks while it is being operated automatically days and nights.

• Each sample analyzed in varied conditions

2. Significantly improves reliability

- Minimize data variation by analysts
 Variations in manual sample introduction are eliminated using automation for improved data consistency.
- Improves analytical data quality

 Automation is extremely reproducible for all runs in sequence using the highly reliable Auto-Shot Sampler.

Working with other optional accessories

Use of optional accessories such as Carrier Gas Selector (CGS-1050Ex), MicroJet Cryo-Trap (MJT-1035E), and Micro UV Irradiator (UV-1047Xe) will expand the range of applications and improve reliability. Vent-free GC/MS adapter * will enhance GC/MS operation without venting MS vacuum in column exchange. *: Watanabe, Anal. Sci, 27(2011) 1087-1090

Single-Shot Pyrolyzer "PY-3030S" specifications

Reproducibility of pyrolyzates of polystyrene (PS) pyrolyzed at 550°C: ≤2 %RSD
40 ~ 800°C (1°C step) / ±0.1°C
100 ~ 400°C (1°C step) / ±0.1°C
Single-Shot sampler, liquid sampler, and other three optional samplers
Eco-cup; F(50 μL), LF(80 μL)
PY:850°C, ITF:450°C
Quartz pyrolysis tube, ITF needle, Ultra ALLOY® capillary column, sample cup (Eco-Cup), Eco-Stick, two samplers (see above), control software, standard sample for performance check, and others
100/120VAC or 200/240VAC, 50/60 Hz (400W max)
76(W) X 143(D) X 215(H) mm/1.6 kg / 120(W) X 310(D) X 310(H) mm/ 5.4 kg



1. Gas chromatograph: equipped with Split/Splitless injector



2. Control PC: PC that controls GC can be used concurrently (OS: Windows 10, 8.1 with one USB communication port)